email: info@riverside-furniture.com

## K**E**NSIN**G**TON **B**edroom

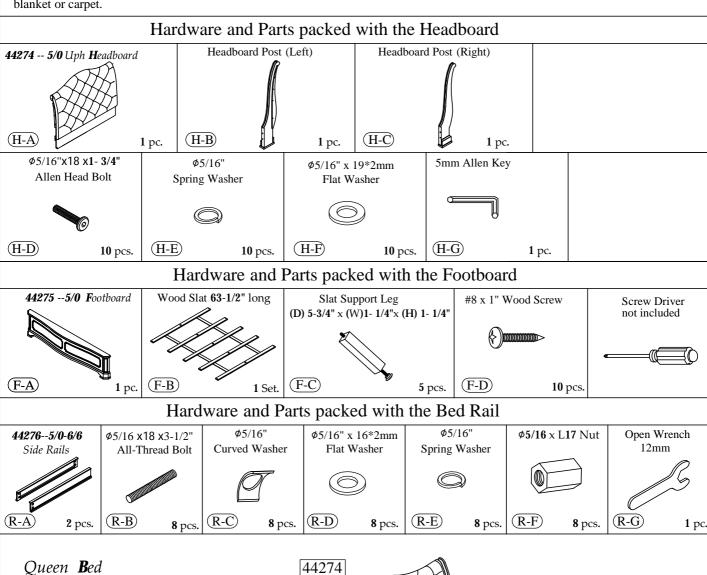
**A**ssembly Instructions

Page 1 of 5

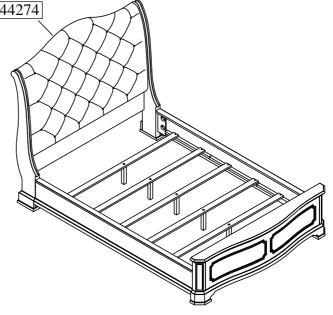
Made in Viet Nam
Uph Queen Bed

## Warning:

- Be sure to check all packing material carefully for small parts, which may have come loose inside the carton during shipment.
- To prevent possible scratches and damage, this furniture **MUST BE ASSEMBLED BY TWO PEOPLE** on a soft surface such as a blanket or carpet.









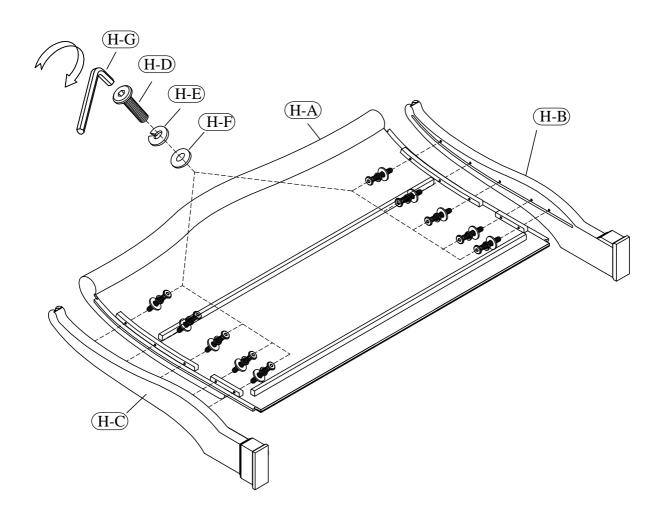
K**E**NSIN**G**TON **B**edroom **A**ssembly Instructions

Page 2 of 5

Made in Viet Nam
Uph Queen Bed

email: <u>info@riverside-furniture.com</u>

<u>Queen</u> <u>**B**ed</u> <u>**44274** -- **5**/**0** Uph **H**eadboard</u>



email: <u>info@riverside-furniture.com</u>

K**E**NSIN**G**TON **B**edroom

**A**ssembly Instructions

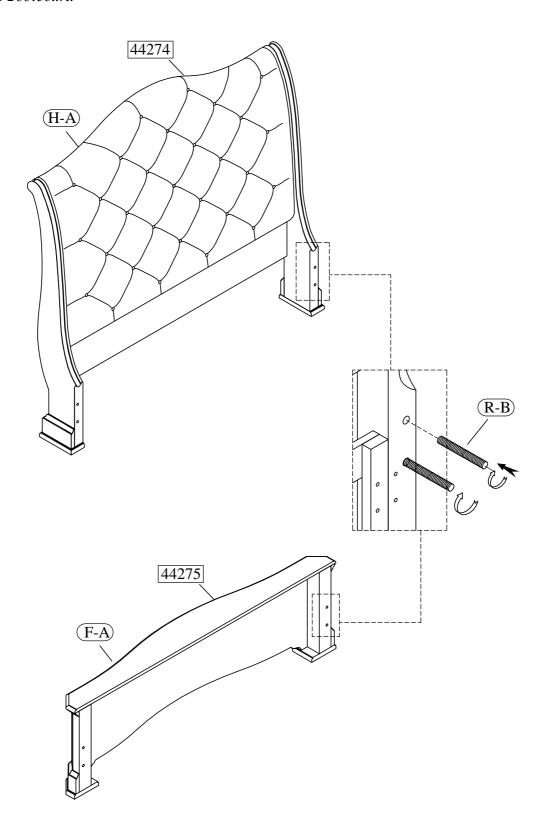
Page 3 of 5

Made in Viet Nam
Uph Queen Bed

Queen **B**ed

**~44274 --5/0** Uph **H**eadboard

**44275** --**5/0 F**ootboard



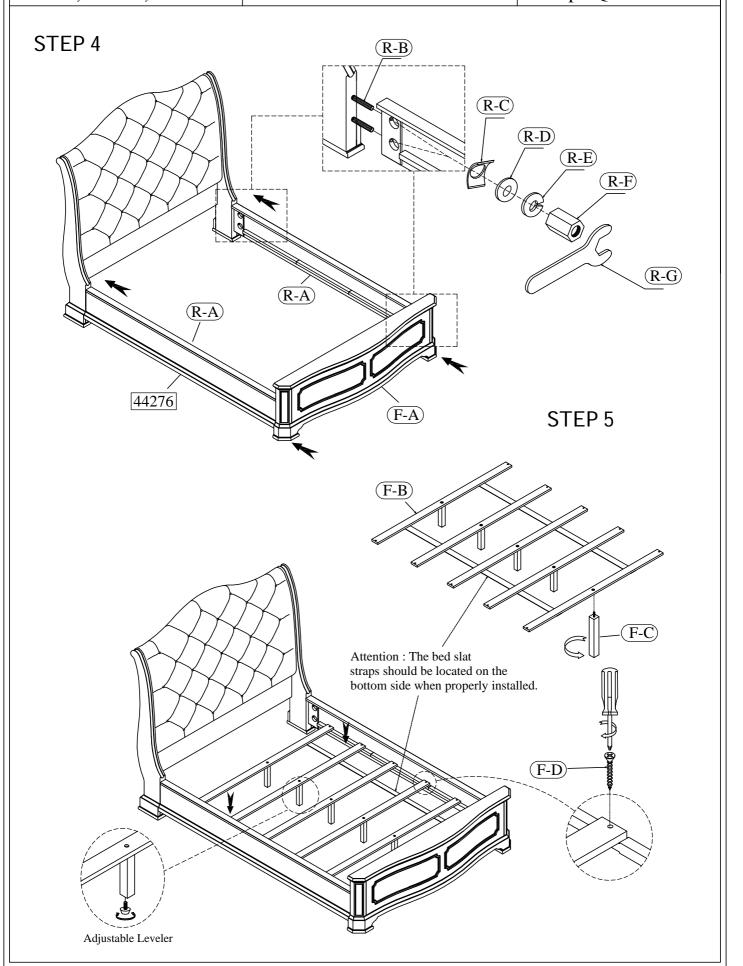
K**E**NSIN**G**TON

**B**edroom **A**ssembly Instructions

Page 4 of 5

Made in Viet Nam
Uph Queen Bed

email: info@riverside-furniture.com





K**E**NSIN**G**TON **B**edroom **A**ssembly Instructions

Page 5 of 5

Made in Viet Nam
Uph Queen Bed

email: <u>info@riverside-furniture.com</u>

<u>Queen</u> <u>**B**ed</u> <u>**44274** -- **5**/**0** Uph **H**eadboard</u>

